# **1.4** SHIFTED CONICS

### Shifting Graphs of Equations Shifted Ellipses Shifted Parabolas

Shifted Hyperbolas The General Equation of a Shifted Conic

In the preceding sections we studied parabolas with vertices at the origin and ellipses and hyperbolas with centers at the origin. We restricted ourselves to these cases because these equations have the simplest form. In this section we consider conics whose vertices and centers are not necessarily at the origin, and we determine how this affects their equation

## Shifting Graphs of Equations

we studied transformations of functions that have the effect of shifting their graphs. In general, for any equation in x and y, if we replace x by x - h or by x + h, the graph of the new equation is simply the old graph shifted horizontally; if y is

replaced by y - k or by y + k, the graph is shifted vertically. The following box gives the details.

### SHIFTING GRAPHS OF EQUATIONS

If *h* and *k* are positive real numbers, then replacing *x* by x - h or by x + h and replacing *y* by y - k or by y + k has the following effect(s) on the graph of any equation in *x* and *y*.

Right *h* units

Upward k units

#### Replacement

How the graph is shifted

- **1.** *x* replaced by x h
- **2.** *x* replaced by x + h Left *h* units
- **3.** *y* replaced by y k
- 4. y replaced by y + k Downward k units

# Shifted Ellipses

Let's apply horizontal and vertical shifting to the ellipse with equation

$$\frac{x^2}{a^2} + \frac{y^2}{b^2} = 1$$

whose graph is shown in Figure 1. If we shift it so that its center is at the point (h, k) instead of at the origin, then its equation becomes

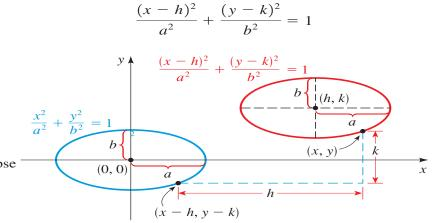
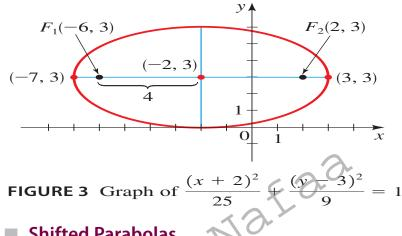


FIGURE 1 Shifted ellipse

Thus the equation of the ellipse is

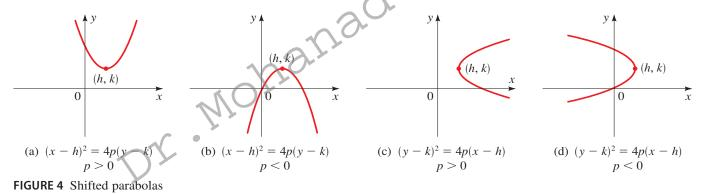
$$\frac{(x+2)^2}{25} + \frac{(y-3)^2}{9} = 1$$
 Equation of shifted ellipse

The graph is shown in Figure 3.



## Shifted Parabolas

Applying shifts to parabolas leads to the equations and graphs shown in Figure 4.



### **EXAMPLE 3** Graphing a Shifted Parabola

Determine the vertex, focus, and directrix, and sketch a graph of the parabola.

$$x^2 - 4x = 8y - 28$$

**SOLUTION** We complete the square in x to put this equation into one of the forms in Figure 4.

$x^2 - 4x + 4 = 8y - 28 + 4$	Add 4 to complete the square
$(x-2)^2 = 8y - 24$	Perfect square
$(x-2)^2 = 8(y-3)$	Shifted parabola

This parabola opens upward with vertex at (2, 3). It is obtained from the parabola

 $x^2 = 8y$ Parabola with vertex at origin

by shifting right 2 units and upward 3 units. Since 4p = 8, we have p = 2, so the focus is 2 units above the vertex and the directrix is 2 units below the vertex. Thus the focus is (2, 5), and the directrix is y = 1. The graph is shown in Figure 5.

