Steps of partial denture

Definition: Any prosthesis that replaces some teeth in a partially dentate arch. It can be removed from the mouth and replaced at will, also called partial removable dental prosthesis.



Kennedy's classification

Edward Kennedy in 1925 proposed the classification of partially edentulous arches. Kennedy's classification is the most widely accepted classification

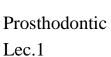
Class I

Bilateral edentulous areas located posterior to the remaining natural teeth



Class II

Unilateral edentulous area located posterior to the remaining natural teeth







Class III

Unilateral edentulous area with natural teeth both anterior and posterior to it



Class IV

Single bilateral edentulous area located anterior to the remaining natural teeth and crossing the midline



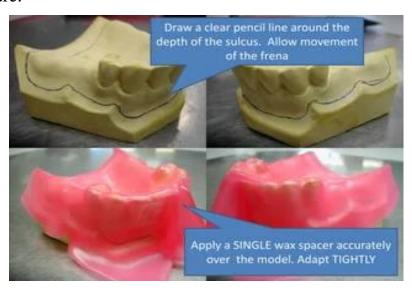
Assis.Prof.Wafaa Atallah 3^{rd} Grade



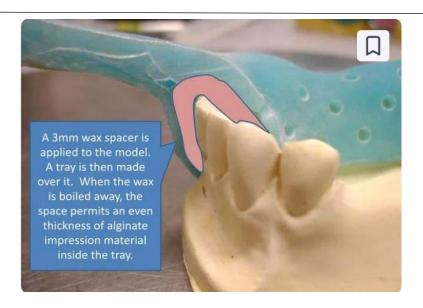
Steps of partial denture

BLOCK OUT OF UNDERCUT:

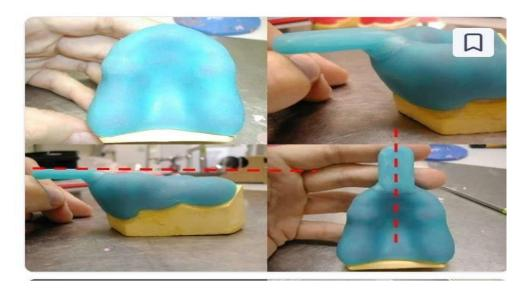
Spacers help create and maintain the necessary space for the impression material to flow evenly and capture all necessary details of the oral structure.



Assis.Prof.Wafaa Atallah 3rd Grade



CONSTRUCTION OF SPECIAL TRAY



PERFORATING TRAY

❖ Improved Adhesion of Impression Material

Perforations help the impression material to flow into the holes, creating a mechanical interlock. This enhances the adhesion between the impression material and the tray, reducing the chances of the material separating from the tray during the impression-taking process.

***** Pressure Distribution



Assis.Prof.Wafaa Atallah 3rd Grade

- Perforations may help distribute the pressure evenly on the impression material as the tray is seated in the mouth. This can lead to a more uniform impression and reduce the risk of distortion or deformation of the impression material.

